Travis CountyFiscal Year 2015 Budget Summary



Travis County Planning and Budget Office www.traviscountytx.gov/planning_budget





Mission Statement

For the people of Travis County, our mission is to preserve health, provide a safety net for the needy, ensure the public safety, facilitate the resolution of disputes, foster an efficient transportation system, promote recreational opportunities, and manage county resources in order to meet the changing needs of the community in an effective manner.







(512) 854-9555

Travis County Commissioners Court



County Judge Sam Biscoe

Commissioners				
Precinct 1 Ron Davis	(512) 854-9111			
Precinct 2 Bruce Todd	(512) 854-9222			

Precinct 3 Gerald Daugherty (512) 854-9333 Precinct 4 Margaret Gómez (512) 854-9444

FY 2015 Budget At-A-Glance

Total	Budget
\$910,	988,941

General Fund \$650,897,476 Other Funds \$260,091,465

Tax Rates (Per \$100 Taxable Value)				
	FY 2014	FY 2015	Difference	
Maintenance				
& Operations	41.90¢	38.50¢	- 3.40¢	
Debt Service	7.56¢	7.13¢	- 0.43¢	
Total Tax Rate	49.46¢	45.63¢	- 3.83¢	

Tax rate is 3.83¢ lower than last year



Facilities Management staff plant trees and maintain county facilities.



The Medical Examiner's Office gathers critical information for medical investigations.

FY 2015 Property Tax Bill for Travis County Homestead Valued at \$250K



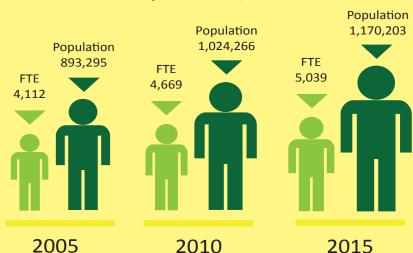
Homestead Exemption

Travis County offers a 20% Homestead Exemption, the maximum allowed by law. Homesteads for those who are disabled or age 65+ are eligible for an additional \$70,000 exemption. Apply at Travis Central Appraisal District's website:

www.traviscad.org/forms.html.

Stay informed by watching Commissioners Court on TCTV Channel 17 or online at www.traviscountytx.gov

County Growth (All Funds)



County staff (Full Time Equivalents - FTEs) has grown at a slower rate than the county population. Over the past 10 years, there has been a 23% increase in FTEs and a 31% increase in population.

FY 2015 Budget Highlights



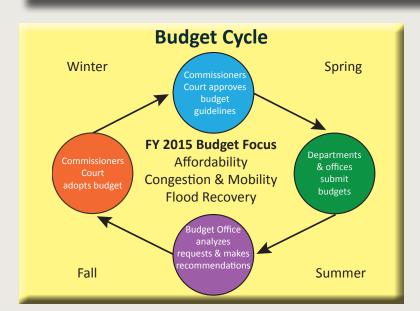
Maintenance of County Roads, \$2.9 million



Maintenance of Emergency Aircraft & County Vehicles/ Heavy Equipment, \$1.15 million



Child/Family Support within Court System, \$1.07 million



Where Do Funds Come From? FY 2015 General Fund \$650.9 million Beginning Balance 20.2% Charges for Services 8.9% Intergovernmental 1.9%



Justice System

\$141.2 million 21.7%



Corrections & Rehabilitation

\$113.6 million 17.5%



General Government

\$108 million 16.6%



Public Safety

\$75 million 11.5%



Miscellaneous 0.8%

Health & Human Services

\$59 million 9.1%



Infrastructure & Environment Services

\$19.3 million 3.0%



Community & Economic Development

\$11.4 million 1.7%

How Travis County Allocates General Fund Resources



As per best practice standards, the County maintains cash reserves: the Unallocated Reserve, General Purpose Reserves, and Special Purpose Reserves. In FY 2015, the Unallocated and General Purpose Reserves total 14.5% of the General Fund Budget. Special Purpose Reserves, comprised of planned expenditures on several projects, total 2.1%. The remaining 2.3% of the General Fund budget consists of transfers out to other county funds.

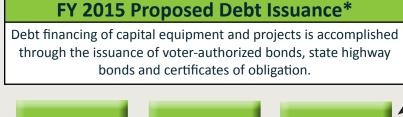
Capital Highlights (Debt Funded)











Certificates of Obligation (COs) \$44.4 million State Highway Bonds \$23.0 million Voter-Authorized Bonds \$36.0 million

*amounts subject to change prior to issuance

authorization has been issued.

Voters approved issuance of

\$214.9 million in 2011 for Park & Road Projects. To date, 64% of the

Travis County has the highest credit rating (Triple A) from Moody's and Standard and Poor's that results in the lowest interest rates for county-issued debt.

Travis County Credit Rating

